

Gas Discharge Tube Lightning Arrestor Type N connectors and IP68 waterproof housing



- **→** Frequency to 3.2GHz
- ★ Excellent RF Performance
- **→** Multiple Strike Capability
- **→** 50 kA Surge Protection
- → Rugged and Waterproof
- **→** Bi-directional Protection

RF Specifications

• Nominal Impedance: 50Ω

Frequency (GHz)	VSWR	Insertion Loss (dB)	
dc – 2.5	1.15 Max	0.10 Max	
2.5 – 3.0	1.20 Max	0.15 Max	
3.0-3.2	1.35 Typ	0.25 Typ	

★ Through Current: 65V/10A Max

★ RF Power: See Protection Voltage table

Transient Specifications

(1.2X50μs Voltage / 8X20μs Current waveform)

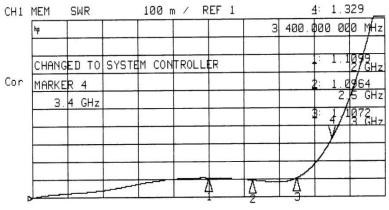
Gas Discharge Tube 90V to 1000V

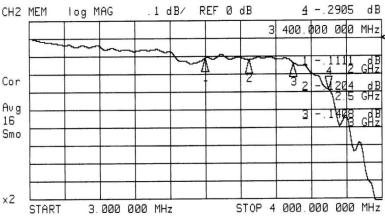
→ Maximum Transient: 50 kA

→ Multiple Strike: 20kA 10 times

★ Let-through: See Protection Voltage

table



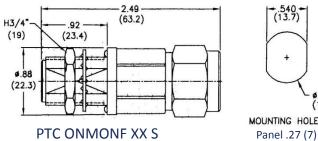


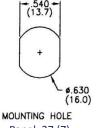
Typical VSWR and Insertion Loss



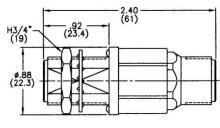
Mechanical Specifications

→ Weight: 0.2 pounds / 90g typical





Max



PTC ONFONF XX S

Environmental Specifications

Temperature Range	-40°C to +90°C		
Salt Fog	MIL-STD-202 Method 101D / Condition B (35°C/96 hrs)		
Immersion	MIL-STD-202 Method 104A / Condition A (65°C to 25°C w/NaCl – 2 cycles)		
Moisture Resistance	MIL-STD-202 Method 106E (65 °C/98% RH condensing/240 hrs)		
Temperature Shock	MIL-STD-202 Method 107D / Condition B-1 (25 cycles -65°C to +125°C)		
Life (Elevated Temperature)	MIL-STD-202 Method 108A / Condition A (96 hours at 100°C)		
Dust and Waterproof Rating	IEC529 IP68 (dust-tight and water proof 24 hrs / 1 m)		
Vibration	MIL-STD-202 Method 204D / Condition D (10Hz-2kHz 0.06"DA/20g)		
Mechanical Shock	MIL-STD-202 Method 213 / Condition A (50g/11ms ~24")		

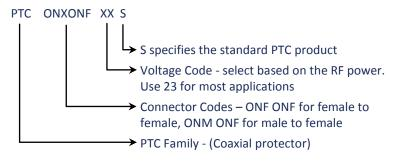
Material and Finish

Component	Material	Finish
Outer Parts	Brass	Nickel
Center Contact	BeCu	Gold
Insulator	PTFE	-
Gasket	Si Rubber	-

Protection Voltage

Protection	Voltage	RF Power	Let-through
Voltage	Code	(W)	(V_{pk} / mJ)
90	09	37	600 / 0.3
150	15	95	600 / 0.3
230	23	240	650 / 0.5
350	35	550	800 / 0.7
470	47	1000	1200 / 2.2
600	60	1600	1500 / 4.4
800	80	2900	1900 / 9.0
1000	99	4500	2200 / 14

Part Number



Shown with optional:

Bracket 750-0088-01 #6 AWG Lug 504-0045-3



